Statistics Finland

Suomen virallinen tilasto Finlands officiella statistik Official Statistics of Finland

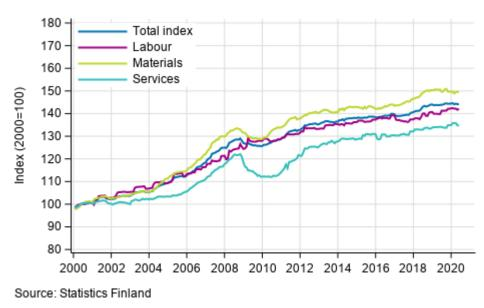
# Building cost index

2020, May

### Building costs rose by 0.3 per cent in May year-on-year

Errors have been detected in the release. The data has been corrected 2 December 2020.

According to Statistics Finland, building costs rose by 0.3 per cent in May 2020 compared with the previous year's May. Labour costs rose by 1.7 per cent and the prices of services by 0.5 per cent compared with May of the previous year. The prices of materials fell by 0.7 per cent from one year ago.



#### Long term development of the Building Cost Index

From April to May, the total index of building costs rose by 0.1 per cent. The prices of labour costs rose by 0.3 per cent. The prices of materials and services remained unchanged in May from the previous month.

#### Building cost index 2015=100, May 2020

Professional construction of new buildings		Weights	Index	Monthly change, %	Annual change, %
Total index		1000	104.3	0.1	0.3
By type of cost	Labour inputs	400	104.0	0.3	1.7
	Materials	510	104.7	-0.0	-0.7
	Services	90	103.1	0.0	0.5
By purpose of use	Residential building	440	104.4	0.2	0.2
	Other building construction	560	104.2	0.0	0.5

### Contents

### Tables

#### Appendix tables

Appendix table 1. Input indices 2015=100, May 2020	4
Appendix table 2. Residential building 2015=100, May 2020	5

### Figures

#### Appendix figures

Appendix figure 1. Input indices 2015=100, largest annual changes, per cent	6
Appendix figure 2. Index clause sub-indices P 2000=100	6

## Appendix tables

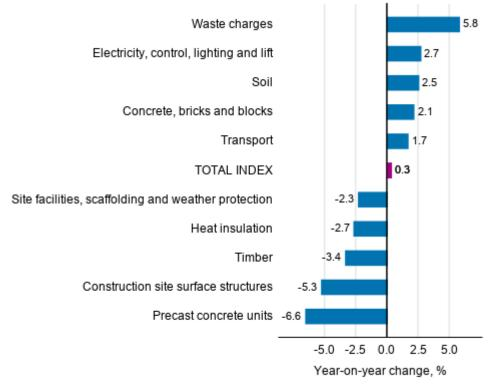
#### Appendix table 1. Input indices 2015=100, May 2020

Input heading	Weights	Index	Monthly change, %	Annual change, %
0 TOTAL INDEX	1000.0	104.3	0.1	0.3
01 LABOUR	399.8	104.0	0.3	1.7
02 MATERIALS	510.0	104.7	-0.0	-0.7
02.1 AREA	41.9	100.6	0.0	0.3
02.1.1 Soil	28.9	107.7	1.8	2.5
02.1.2 Construction site surface structures	13.0	84.9	-4.7	-5.3
02.2 HOUSE	242.1	103.7	0.3	-2.7
02.2.1 Concrete, bricks and blocks	37.8	104.1	1.7	2.1
02.2.2 Precast concrete units	54.4	105.8	1.5	-6.6
02.2.3 Steel structures	17.3	108.9	0.5	-2.1
02.2.4 Timber	36.0	106.7	0.7	-3.4
02.2.5 Heat insulation	22.4	97.3	2.8	-2.7
02.2.6 Windows and doors	59.8	100.0	-2.3	-2.2
02.2.7 Roofing materials	14.4	105.9	-1.9	-0.3
02.3 FACILITIES	93.3	107.2	-0.6	0.1
02.3.1 Interior structures	15.9	103.8	-0.3	-0.5
02.3.2 Surface materials	41.2	106.8	-0.6	0.0
02.3.3 Fixtures, taps and household appliances	36.2	109.2	-0.7	0.6
02.4 TECHNICAL SYSTEMS	132.7	106.1	-0.2	2.2
02.4.1 Heat, water and sewer	21.4	109.2	-0.7	0.6
02.4.2 Ventilation	28.0	104.7	0.3	1.1
02.4.3 Electricity, control, lighting and lift	83.3	107.6	-0.3	2.7
03 SERVICES	90.2	103.1	0.0	0.5
03.1 SITE AND FIXTURE SERVICES	76.7	102.9	0.0	0.6
03.1.1 Transport	27.1	107.8	0.0	1.7
03.1.2 Mechanical work and hoisters	9.0	95.6	0.0	-2.1
03.1.3 Site facilities, scaffolding and weather protection	21.0	93.0	0.0	-2.3
03.1.4 Moulding equipment and supporting	1.5	97.1	0.0	-2.3
03.1.5 Waste charges	10.8	117.6	0.0	5.8
03.1.6 Site energy	7.2	101.7	-0.0	-0.2
03.2 OTHER SERVICES	13.5	103.8	-0.0	-0.3
03.2.1 Insurance	4.5	103.4	-0.0	0.3
03.2.2 Connection charges	9.0	104.0	0.0	-0.6

	Weights	Index	Monthly change, %	Annual change, %
0 Total index of residential building		105.3	-0.1	0.2
01 New building of residential buildings		104.3	0.2	0.2
01.1 Detached house	150	104.0	0.1	0.5
01.2 Block of flats	250	104.6	0.2	0.0
02 Renovation building of residential buildings	600	106.0	-0.3	0.2
02.1 Dwelling repairs of residential buildings	240	107.4	-0.3	0.6
02.2 Building repairs of residential buildings	360	105.0	-0.3	-0.0
02.2.1 Building repairs of detached houses	180	105.8	-0.3	-0.7
02.2.2 Building repairs of blocks of flats	180	104.2	-0.3	0.6

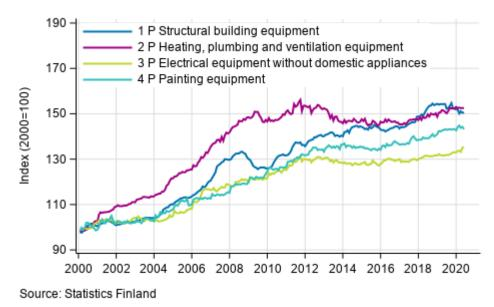
### Appendix figures

# Appendix figure 1. Input indices 2015=100, largest annual changes, per cent



Source: Statistics Finland

#### Appendix figure 2. Index clause sub-indices P 2000=100





Suomen virallinen tilasto Finlands officiella statistik Official Statistics of Finland

Prices and Costs 2020

#### Inquiries

info@stat.fi www.stat.fi Source: Building cost index, Statistics Finland

ISSN 1796-0479 = Official Statistics of Finland ISSN 1799-5841 (pdf)