

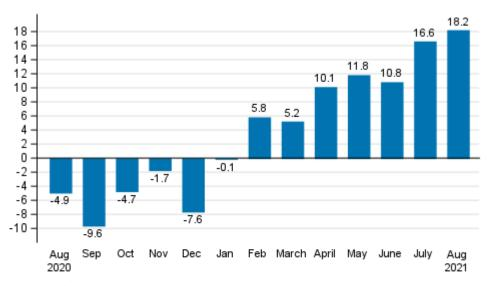
Index of turnover in industry

2021, August

Preliminary data: Turnover in industry grew in August

According to Statistics Finland's preliminary data, the working day adjusted turnover in industry grew by 18.2 per cent in August 2021 compared with August 2020. The development was partly due to the exceptional situation caused by the coronavirus one year earlier.

Annual change in working day adjusted turnover in manufacturing (BCD), % (TOL 2008)

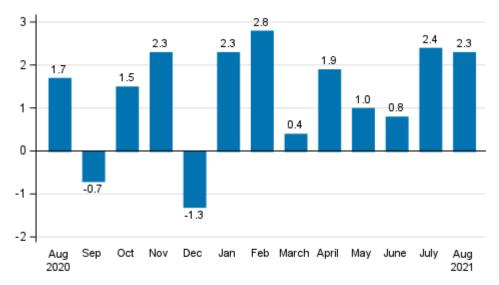


Source: Statistics Finland

Turnover grew compared with the previous month

According to the preliminary data, the seasonally adjusted turnover in industry grew in August 2021 by 2.3 per cent compared to July. In July, seasonally adjusted turnover grew by 2.4 per cent, while in June, turnover was 0.8 per cent higher than in the month before.

Change in seasonally adjusted turnover from the previous month in manufacturing, % (TOL 2008)



Source: Statistics Finland

The index of turnover in industry describes enterprises whose main industry is manufacturing. The calculation of the indices is based on the Tax Administration's self-assessed tax data which are supplemented with data obtained with Statistics Finland's sales inquiry. The monthly turnovers of manufacturing enterprises can vary considerably, especially in the metal industries. The variation is mainly due to invoicing practices. The final invoice for major machinery deliveries and projects may be recorded in the sales of one month, even if the delivery had required the work of several months or years.

The factors caused by the variation in the number of weekdays are taken into account in adjustment for working days. This means taking into consideration the lengths of months, different weekdays and holidays. In addition, seasonal variation is eliminated from seasonally adjusted series, on account of which it makes sense to compare observations of two successive months as well.

The data for the latest month are preliminary and are released at a delay of around four weeks. The data may become significantly revised in coming months.

Contents

Tables	
Appendix tables	
Appendix table 1. Annual change in working day adjusted turnover in manufacturing, % (TOL 2008)	4
Figures Appendix figures Appendix figure 1. Turnover of manufacturing (BCD), trend series	5
Revisions in these statistics	6

Appendix tables

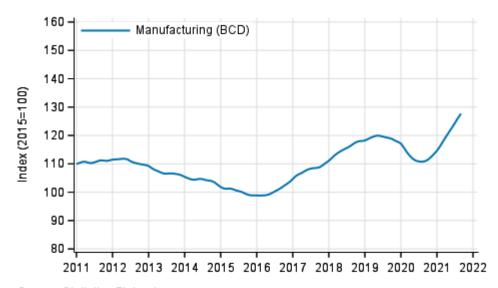
Appendix table 1. Annual change in working day adjusted turnover in manufacturing, % (TOL 2008)

	real-on-year change by three-month period, %			Cumulative year-on-year change, % ¹⁾	Year-on-year change in the latest month, %	
	09-11/2020	12/20-02/21	03-05/2021	06-08/2021	01-08/2021	08/2021
B-D Total industry excl. Water supply; sewerage, waste management and remediatio	-5.4	-1.3	8.8	15.1	9.6	18.2

¹⁾ Year-on-year change compares the value for an examined time period to the value for the corresponding time period twelve months back.

Appendix figures

Appendix figure 1. Turnover of manufacturing (BCD), trend series



Source: Statistics Finland

Revisions in these statistics

The data of the statistics have become revised according to the table below. For more information about data revisions, see Section 3 of the quality description (only in Finnish).

Revision to annual changes in working day adjusted turnover in manufacturing 1)

Time of publishing			2021					
			03	04	05	06		
B-D Total industry excl. Water supply; sewerage, waste management and remediatio	Preliminary data, %	5.1	5.2	11.4	11.3	9.3		
	1st release, %	6.2	4.7	11.4	11.7	10.4		
	Latest release (2021-09-30), %	5.9	5.2	10.2	11.8	10.8		
	Revision, percentage point	0.8	0.0	-1.2	0.5	1.5		

¹⁾ The revision describes the difference of annual change percentages between the preliminary data and the latest release.



Suomen virallinen tilasto Finlands officiella statistik Official Statistics of Finland

Manufacturing 2021

Inquiries

Jussi Haavisto 029 551 3341 Heli Suonio 029 551 2481 Head of Department in charge:

charge: Katri Kaaja

myynti.teollisuus@stat.fi www.stat.fi

Source: Index of turnover in industry 2021, August, Statistics Finland