Statistics Finland 🗰

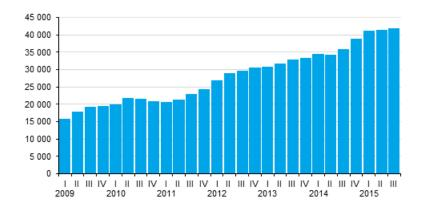
Suomen virallinen tilasto Finlands officiella statistik Official Statistics of Finland

## Central government guarantees

2015, 3rd quarter

# Stock of central government quarantees EUR 41.8 billion at the end of September 2015

According to Statistics Finland's data, the stock of central government guarantees stood at EUR 41.8 billion at the end of the third quarter of 2015. The stock of guarantees was 17 per cent higher than one year before and one per cent higher than at the end of the previous quarter.



#### Central government guarantees by quarter, EUR million

#### New central government guarantees granted

During the third quarter of the year, new central government guarantees were granted to the amount of EUR 1.7 billion. The value of new guarantees granted was EUR 200 million lower than one year before and EUR 2.0 billion lower than in the previous quarter. The majority of the stock of new guarantees was directed to the home country. Central government guarantees include mainly guarantees granted by the state, government-owned enterprises, government-owned limited companies and special credit institutions for which the state is ultimately liable.

### Stock of guarantees

At the end of the third quarter of 2015, a total of 38 per cent of the stock of central government guarantees consisted of guarantees to enterprises (excl. housing corporations). Guarantees granted to housing companies

account for 24 per cent and those to the rest of the world for 16 per cent of the guarantee stock. The remaining 22 per cent of the stock of central government guarantees divides between households, financial and insurance corporations, and general government.

During the third quarter, guarantee fees paid amounted to EUR 19 million and repayments received to EUR 40 million.

### Contents

### Tables

Appendix tables	
Appendix table 1. Central government guarantees during the 3rd quarter of 2015, EUR million	.4
Figures	
Appendix figures	
Appendix figure 1. New central government quarantees granted, EUR million	.5
Quality Description: Central government guarantees	.6

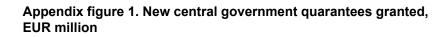
### Appendix tables

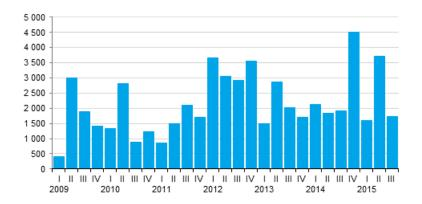
#### Appendix table 1. Central government guarantees during the 3rd quarter of 2015, EUR million

	New guarantees granted during the quarter	Guarantees expired during the quarter	Stock of guarantees at the end of the quarter	Compensations paid during the quarter	Revenue from recovery claims received during the quarter	Revenue from repayments received during the quarter
Sector						
S.11 Non-financial corporations	617	630	25,890	16	11	40
S.111 Non-financial corporations, excl. housing corporations	453	567	15,724	16	11	40
S.112 Housing corporations	164	62	10,165	_1)	-	0
S.12 Financial and insurance corporations	1,000	-	3,928	_	_	-
S.13 General government	1	1	1,391	-	-	0
S.14 Households	81	86	3,955	3	3	0
S.15 Non-profit institutions serving households	17	9	28	-	-	-
S.2 Rest of the world	3	491	6,603	0	0	0
Sectors, total	1,720	1,217	41,795	19	14	40

1) No obsevations

### Appendix figures





### Quality Description: Central government guarantees

### 1. Relevance of statistical information

The statistics on central government guarantees mainly include debt guarantees for which the state is ultimately liable.

As Finland has made a commitment to deliver to the International Monetary Fund (IMF) data according to the so-called SDDS standard and as Finland's guarantee debt exceeds 5 per cent of total central government debt, the IMF requires quarterly reports on guarantee data. The European Commission also requires regular reports on guarantee data. Other international data users include various agencies which assess creditworthiness.

### 2. Methodological description of the statistics

The guarantee statistics are a census survey carried out as a direct data collection from institutions granting guarantees.

### 3. Correctness and accuracy of data

The statistics can be regarded as quite reliable. The revised data are released retrospectively in connection with the next releases. The data are compared to the guarantee data published in the report on the Final Central Government Accounts.

### 4. Timeliness of published data

The statistics on guarantees are compiled quarterly. Precise release dates are announced in advance under the heading "Future releases" on this home page.

### 5. Accessibility of data

Since 2007 the data have been published only on Statistics Finland's website. Data on 1999-2006 were published in Statistics Finland's paper publication "Monthly Series on Financial Markets".

### 6. Comparability of statistics

There are two breaks in the time series of the statistics on guarantees. The first break is between the last quarter of 1999 and the first quarter of 2000. The second break is between the third and fourth quarters of 2005.

At the beginning of 2000 new types of guarantees were included in central government guarantees. This revision increased e.g. the stock of guarantees at the end of 2000 by roughly EUR 3.9 billion. During the last quarter of 2005 one institution granting government guarantees revised its calculation of government guarantees to housing corporations. Of the roughly EUR 4 billion increase in the stock of guarantees, which occurred between the end of 2004 and the end of 2005, some EUR 2.3 billion resulted from this revision.

### 7. Coherence

In addition to the Statistics Finland statistics on central government guarantees, data on government guarantees are published in the Central Government Final Accounts. The stock of government guarantees reported in the Final Accounts is smaller than the stock of guarantees in Statistics Finland's statistics. This is due to the Central Government Final Accounts only reporting the government guarantees included in

the State Budget. By contrast, Statistics Finland's statistics on central government guarantees include all guarantees for which the state is ultimately liable.



Suomen virallinen tilasto Finlands officiella statistik Official Statistics of Finland

**Government Finance 2015** 

#### Inquiries

Hilkka Jaatinen029 551 3630Johanna Leivo029 551 3397Director in charge:Ville Vertanen

rahoitusmarkkinat@stat.fi www.stat.fi Source: Central government guarantees, Statistics Finland

Communication and Information Services, Statistics Finland tel. +358 29 551 2220 www.stat.fi

Publication orders, Edita Publishing Oy tel. +358 20 450 05 www.editapublishing.fi ISSN 1796-0479 = Official Statistics of Finland ISSN 2341-5819 (pdf)