

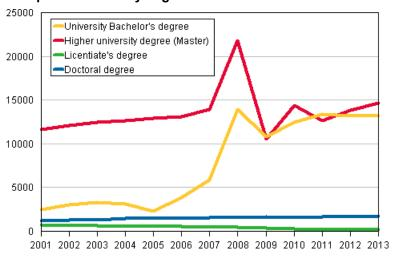
# University education 2013

Persons with university degrees

# Number of higher university degrees grew by close on 6 per cent

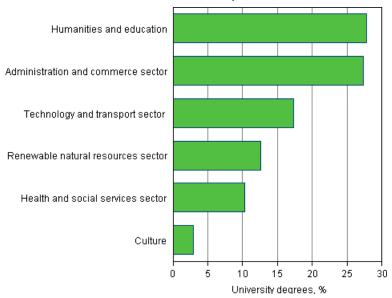
According to Statistics Finland's education statistics, nearly six per cent more higher university degrees were attained at universities than one year earlier. In 2013, the number of higher university degrees was 14,600 and that of lower university degrees 13,200. Nearly five per cent more doctorate degrees were attained than in the year before. In all, 1,700 doctors graduated. A total of 30,300 degrees were attained at universities in 2013.

#### Completed university degrees 2001–2013



Of all degrees completed at universities, nearly six per cent were attained by foreign students, the figure being nine per cent for higher university degrees and close on 18 per cent for doctorate degrees.

# Completed university degrees by fields of education (Educational Administration's classification 1995) in 2013



In 2013, most degrees were completed in the female-dominated fields of humanities and education, 28 per cent. Nearly the same number of degrees was completed in administration and commerce, 27 per cent, and the third most degrees were completed in the field of technology and transport, 17 per cent. Most doctorate degrees were completed in the field of technology and transport, 24 per cent.

In 2013, the median time for completing a higher university degree was 6.5 years. Examined by programme, the graduation times were shortest for Master of Arts (Dance), four years. Architects had the longest graduation times, 8.5 years. The medians were calculated from gross study times, so the study times also include months of absence. In addition, studying may have been part-time. The study times were calculated at an accuracy of one month.

Examined by university, most degrees were completed at the University of Helsinki, 6,100. The second most degrees were attained at Aalto University and the University of Turku, in both 3,400 degrees. In 2013, the Theatre Academy, the Academy of Fine Arts and the Sibelius Academy were united as the University of the Arts Helsinki, where 400 degrees were attained. More detailed information on degrees attained at universities, for instance, by field of education and university, can be found in the appendix tables.

## Contents

## Tables

| Ap    | nen | dix | tah | les |
|-------|-----|-----|-----|-----|
| 1 1 1 |     | ulA | tan | 103 |

| Appendix table 1. Completed university degrees by level of education and field of education (Educational |   |
|--|---|
| Administration's classification 1995) in 2013  | 4 |
| Appendix table 2. Completed university degrees by region of education in 2013                            |   |
| Appendix table 3. Completed university degrees by university in 2013                                     | 5 |

# Appendix tables

Appendix table 1. Completed university degrees by level of education and field of education (Educational Administration's classification 1995) in 2013

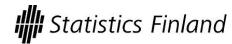
| Level of education  |                                    | Completed qualifications and degrees | Completed qualifications and degrees, men | Completed qualifications and degrees, women |
|---|------------------------------------|--------------------------------------|---|---|
| Fields of educ  | ation, total                       | 30 322                               | 12 536                                    | 17 786                                      |
|   | Renewable natural resources sector | 3 839                                | 1 876                                     | 1 963                                       |
|   | Technology and transport sector    | 5 263                                | 3 948                                     | 1 315                                       |
|   | Administration and commerce sector | 8 323                                | 3 443                                     | 4 880                                       |
|   | Health and social services sector  | 3 154                                | 880                                       | 2 274                                       |
|   | Culture                            | 949                                  | 317                                       | 632   |
|   | Humanities and education           | 8 489                                | 1 782                                     | 6 707                                       |
|   | Other                              | 305                                  | 290                                       | 15  |
| University  | Fields of education, total         | 13 157                               | 5 468                                     | 7 689                                       |
| Bachelor's  | Renewable natural resources sector | 1 574                                | 741                                       | 833   |
| degree  | Technology and transport sector    | 2 295                                | 1 759                                     | 536   |
|   | Administration and commerce sector | 3 833                                | 1 676                                     | 2 157                                       |
|   | Health and social services sector  | 771                                  | 139                                       | 632   |
|   | Culture                            | 362                                  | 123                                       | 239   |
|   | Humanities and education           | 4 182                                | 894                                       | 3 288                                       |
|   | Other                              | 140                                  | 136                                       | 4   |
| Higher  | Fields of education, total         | 14 603                               | 5 896                                     | 8 707                                       |
| university  | Renewable natural resources sector | 1 854                                | 904                                       | 950   |
| degree<br>(Master)  | Technology and transport sector    | 2 520                                | 1 874                                     | 646   |
| (   | Administration and commerce sector | 4 182                                | 1 622                                     | 2 560                                       |
|   | Health and social services sector  | 1 378                                | 392                                       | 986   |
|   | Culture                            | 550                                  | 179                                       | 371   |
|   | Humanities and education           | 3 960                                | 775                                       | 3 185                                       |
|   | Other                              | 159                                  | 150                                       | 9   |
| Professional  | Fields of education, total         | 653                                  | 229                                       | 424   |
| specialisation<br>in medicine,<br>veterinary and<br>dentistry | Health and social services sector  | 653                                  | 229                                       | 424   |
| Licentiate's  | Fields of education, total         | 179                                  | 72  | 107   |
| degree  | Renewable natural resources sector | 28                                   | 13  | 15  |
|   | Technology and transport sector    | 39                                   | 27  | 12  |
|   | Administration and commerce sector | 50                                   | 17  | 33  |
|   | Health and social services sector  | 2                                    | 1   | 1   |
|   | Culture                            | 4                                    | 2   | 2   |
|   | Humanities and education           | 56                                   | 12  | 44  |
| Doctorate<br>degree   | Fields of education, total         | 1 730                                | 871                                       | 859   |
|   | Renewable natural resources sector | 383                                  | 218                                       | 165   |
|   | Technology and transport sector    | 409                                  | 288                                       | 121   |
|   | Administration and commerce sector | 258                                  | 128                                       | 130   |
|   | Health and social services sector  | 350                                  | 119                                       | 231   |
|   | Culture                            | 33                                   | 13  | 20  |
|   | Humanities and education           | 291                                  | 101                                       | 190   |
|   | Other                              | 6                                    | 4   | 2   |

## Appendix table 2. Completed university degrees by region of education in 2013

| Regions of Education | Completed qualifications and degrees | Completed qualifications and degrees, men | Completed qualifications and degrees, women |
|----------------------|--------------------------------------|---|---|
| Whole Country, Total | 30 322                               | 12 536                                    | 17 786                                      |
| Uusimaa              | 10 410                               | 4 590                                     | 5 820                                       |
| Varsinais-Suomi      | 3 739                                | 1 403                                     | 2 336                                       |
| Satakunta            | 468                                  | 173                                       | 295   |
| Pirkanmaa            | 3 971                                | 1 835                                     | 2 136                                       |
| Päijät-Häme          | 53                                   | 22  | 31  |
| Kymenlaakso          | 1                                    | 0   | 1   |
| South Karelia        | 1 026                                | 656                                       | 370   |
| Etelä-Savo           | 264                                  | 53  | 211   |
| Pohjois-Savo         | 1 199                                | 376                                       | 823   |
| North Karelia        | 1 407                                | 513                                       | 894   |
| Central Finland      | 2 765                                | 939                                       | 1 826                                       |
| South Ostrobothnia   | 4                                    | 1   | 3   |
| Ostrobothnia         | 1 360                                | 522                                       | 838   |
| Central Ostrobothnia | 88                                   | 12  | 76  |
| North Ostrobothnia   | 2 501                                | 1 153                                     | 1 348                                       |
| Kainuu               | 135                                  | 44  | 91  |
| Lapland              | 931                                  | 244                                       | 687   |

## Appendix table 3. Completed university degrees by university in 2013

| University                            | Completed qualifications and degrees | Completed qualifications and degrees, men | Completed qualifications and degrees, women |
|---------------------------------------|--------------------------------------|---|---|
| Total                                 | 30 322                               | 12 536                                    | 17 786                                      |
| University of Helsinki                | 6 053                                | 1 849                                     | 4 204                                       |
| Åbo Akademi University                | 1 036                                | 352                                       | 684   |
| University of Oulu                    | 2 628                                | 1 190                                     | 1 438                                       |
| University of Tampere                 | 2 515                                | 692                                       | 1 823                                       |
| University of Jyväskylä               | 2 857                                | 954                                       | 1 903                                       |
| Hanken School of Economics            | 497                                  | 253                                       | 244   |
| University of Vaasa                   | 902                                  | 406                                       | 496   |
| Lappeenranta University of Technology | 1 054                                | 672                                       | 382   |
| Tampere University of Technology      | 1 550                                | 1 184                                     | 366   |
| University of Lapland                 | 931                                  | 244                                       | 687   |
| National Defence University           | 305                                  | 290                                       | 15  |
| Aalto University                      | 3 424                                | 2 161                                     | 1 263                                       |
| University of Eastern Finland         | 2 782                                | 904                                       | 1 878                                       |
| University of Turku                   | 3 376                                | 1 220                                     | 2 156                                       |
| University of the Arts Helsinki       | 412                                  | 165                                       | 247   |



Suomen virallinen tilasto Finlands officiella statistik Official Statistics of Finland Education 2014

## Inquiries

Anna Loukkola 029 551 3678 Director in charge: Riitta Harala koulutustilastot@stat.fi www.stat.fi

Source: Education. Statistics Finland